

# Voltage regulator diodes Rev. 6 — 6 March 2014

Product data sheet

#### 1. **Product profile**

#### 1.1 General description

Low-power voltage regulator diodes in a small SOT23 (TO-236AB) Surface-Mounted Device (SMD) plastic package.

The diodes are available in the normalized E24  $\pm 1$  % (BZX84-A),  $\pm 2$  % (BZX84-B) and approximately ±5 % (BZX84-C) tolerance range. The series includes 37 breakdown voltages with nominal working voltages from 2.4 V to 75 V.

#### **1.2 Features and benefits**

- Total power dissipation: ≤ 250 mW
- Three tolerance series:  $\pm 1$  %,  $\pm 2$  % and approximately ±5 %
- AEC-Q101 qualified

#### 1.3 Applications

General regulation functions

#### 1.4 Quick reference data

#### Table 1. Quick reference data

Symbol	Parameter	Conditions	Min	Тур	Max	Unit
V <sub>F</sub>	forward voltage	I <sub>F</sub> = 10 mA [1]	-	-	0.9	V
P <sub>tot</sub>	total power dissipation	$T_{amb} \le 25 \ ^{\circ}C$ [2]	-	-	250	mW

[1] Pulse test:  $t_p \le 100 \ \mu s$ ;  $\delta \le 0.02$ 

[2] Device mounted on a FR4 Printed-Circuit Board (PCB), single-sided copper, tin-plated and standard footprint.

#### Working voltage range: nominal 2.4 V to 75 V (E24 range)

Non-repetitive peak reverse power dissipation:  $\leq$  40 W



## 2. Pinning information

Pin	Symbol	Description	Simplified outline	Graphic symbol
1	A	anode		
2	n.c.	not connected		к — — — — —
3	к	cathode		A

### 3. Ordering information

#### Table 3. Ordering information

Type number	Package		
	Name	Description	Version
BZX84 series <sup>[1]</sup>	TO-236AB	plastic surface-mounted package; 3 leads	SOT23

[1] The series includes 37 breakdown voltages with nominal working voltages from 2.4 V to 75 V and  $\pm$ 1 %,  $\pm$ 2 % and  $\pm$ 5 % tolerances.

### 4. Marking

Type number	Marking code <sup>[1]</sup>	Type number	Marking code <sup>[1]</sup>
BZX84-A2V4	*50	BZX84-A18	KF*
BZX84-A2V7	*51	BZX84-A20	*C2
BZX84-A3V0	*52	BZX84-A22	KG*
BZX84-A3V3	*53	BZX84-A24	KH*
BZX84-A3V6	*C1	BZX84-A27	*75
BZX84-A3V9	*55	BZX84-A30	KJ*
BZX84-A4V3	*56	BZX84-A33	KK*
BZX84-A4V7	*57	BZX84-A36	*C3
BZX84-A5V1	*58	BZX84-A39	*C4
BZX84-A5V6	*59	BZX84-A43	*C5
BZX84-A6V2	*60	BZX84-A51	*C6
BZX84-A6V8	*61	BZX84-A75	*86
BZX84-A7V5	*62	BZX84-B2V4	*Z0
BZX84-A8V2	*63	BZX84-B2V7	*Z1
BZX84-A9V1	*64	BZX84-B3V0	*S1
BZX84-A10	*65	BZX84-B3V3	*S2
BZX84-A11	*04	BZX84-B3V6	*S3
BZX84-A12	*67	BZX84-B3V9	*S4
BZX84-A13	*C0	BZX84-B4V3	*S7
BZX84-A15	*69	BZX84-B4V7	*S8
BZX84-A16	KE*	BZX84-B5V1	*R1

### Nexperia

## **BZX84 series**

Voltage regulator diodes

Type number	Marking code <sup>[1]</sup>	Type number	Marking code <sup>[1]</sup>		
BZX84-B5V6	*R2	BZX84-C3V9	*B3		
BZX84-B6V2	*R5	BZX84-C4V3	*B6		
BZX84-B6V8	*R6	BZX84-C4V7	Z1*		
BZX84-B7V5	*R8	BZX84-C5V1	Z2*		
BZX84-B8V2	*R9	BZX84-C5V6	Z3*		
BZX84-B9V1	*T1	BZX84-C6V2	Z4*		
BZX84-B10	*66	BZX84-C6V8	Z5*		
BZX84-B11	*Z6	BZX84-C7V5	Z6*		
BZX84-B12	*Z7	BZX84-C8V2	Z7*		
BZX84-B13	*Z8	BZX84-C9V1	Z8*		
BZX84-B15	*Z9	BZX84-C10	Z9*		
BZX84-B16	*70	BZX84-C11	Y1*		
BZX84-B18	*71	BZX84-C12	Y2*		
BZX84-B20	*72	BZX84-C13	Y3*		
BZX84-B22	*73	BZX84-C15	Y4*		
BZX84-B24	*74	BZX84-C16	Y5*		
BZX84-B27	*Z5	BZX84-C18	Y6*		
BZX84-B30	*Z4	BZX84-C20	Y7*		
BZX84-B33	*Y1	BZX84-C22	Y8*		
BZX84-B36	*Y2	BZX84-C24	Y9*		
BZX84-B39	*S0	BZX84-C27	*T2		
BZX84-B43	*S5	BZX84-C30	*T5		
BZX84-B47	*S6	BZX84-C33	*T6		
BZX84-B51	*S9	BZX84-C36	*T7		
BZX84-B56	*R0	BZX84-C39	*T8		
BZX84-B62	*R3	BZX84-C43	*B4		
BZX84-B68	*R4	BZX84-C47	*B5		
BZX84-B75	*R7	BZX84-C51	*B7		
BZX84-C2V4	*T3	BZX84-C56	*B8		
BZX84-C2V7	*T4	BZX84-C62	*B9		
BZX84-C3V0	*T9	BZX84-C68	*B0		
BZX84-C3V3	*B1	BZX84-C75	*A1		
BZX84-C3V6	*B2	-	-		

#### Table 4. Marking codes ...continued

[1] \* = placeholder for manufacturing site code

### 5. Limiting values

#### Table 5. Limiting values

In accordance with the Absolute Maximum Rating System (IEC 60134).

Symbol	Parameter	Conditions	Min	Max	Unit
I <sub>F</sub>	forward current		-	200	mA
P <sub>ZSM</sub>	non-repetitive peak reverse power dissipation	[1]	-	40	W
P <sub>tot</sub>	total power dissipation	$T_{amb} \le 25 \ ^{\circ}C$ [2]	-	250	mW
T <sub>amb</sub>	ambient temperature		-	150	°C
T <sub>stg</sub>	storage temperature		-55	+150	°C
Tj	junction temperature		-65	+150	°C

[1]  $t_p = 100 \ \mu s$ ; square wave;  $T_j = 25 \ ^\circ C$  before surge

[2] Device mounted on a FR4 PCB, single-sided copper, tin-plated and standard footprint.

### 6. Thermal characteristics

Table 6.   Thermal characteristics												
Symbol	Parameter	Conditions		Min	Тур	Max	Unit					
R <sub>th(j-a)</sub>	thermal resistance from junction to ambient	in free air	<u>[1]</u>	-	-	500	K/W					
R <sub>th(j-sp)</sub>	thermal resistance from junction to solder point		[2]	-	-	330	K/W					

[1] Device mounted on a FR4 PCB, single-sided copper, tin-plated and standard footprint.

[2] Soldering point of cathode tab.

### 7. Characteristics

#### Table 7.Characteristics

 $T_i = 25 \ ^{\circ}C$  unless otherwise specified.

Symbol	Parameter	Conditions		Min	Тур	Max	Unit
V <sub>F</sub>	forward voltage	I <sub>F</sub> = 10 mA	<u>[1]</u>	-	-	0.9	V

[1] Pulse test:  $t_p \le 100 \ \mu s; \ \delta \le 0.02$ 

Voltage regulator diodes

BZX84- xxx	Sel	voltag V <sub>Z</sub> (V)	je	r <sub>dif</sub> (S				Reve curre I <sub>R</sub> (μ/	ent	coeff S <sub>Z</sub> (m		•	Diode capacitance C <sub>d</sub> (pF) <sup>[1]</sup>	Non-repetitive peak reverse current
		I <sub>Z</sub> = 5	mA	I <sub>Z</sub> = 1	mA	$I_Z = 5$	mA			I <sub>Z</sub> = 5	mA			I <sub>ZSM</sub> (A) <sup>[2]</sup>
		Min	Мах	Тур	Max	Тур	Мах	Max	V <sub>R</sub> (V)	Min	Тур	Max	Max	Мах
2V4	А	2.37	2.43	275	600	70	100	50	1	-3.5	-1.6	0	450	6.0
	В	2.35	2.45											
	С	2.2	2.6											
2V7	А	2.67	2.73	300	600	75	100	20	1	-3.5	-2.0	0	450	6.0
	В	2.65	2.75											
	С	2.5	2.9											
3V0	А	2.97	3.03	325	600	80	95	10	1	-3.5	-2.1	0	450	6.0
	В	2.94	3.06											
	С	2.8	3.2											
3V3	А	3.26	3.34	350	600	85	95	5	1	-3.5	-2.4	0	450	6.0
	В	3.23	3.37											
	С	3.1	3.5											
3V6	А	3.56	3.64	375	600	85	90	5	1	-3.5	-2.4	0	450	6.0
	В	3.53	3.67											
	С	3.4	3.8											
3V9	А	3.86	3.94	400	600	85	90	3	1	-3.5	-2.5	0	450	6.0
	В	3.82	3.98											
	С	3.7	4.1											
4V3	А	4.25	4.35	410	600	80	90	3	1	-3.5	-2.5	0	450	6.0
	в	4.21	4.39	-										
	С	4.0	4.6											
4V7	А	4.65	4.75	425	500	50	80	3	2	-3.5	-1.4	0.2	300	6.0
	в	4.61	4.79											
	С	4.4	5.0											
5V1	А	5.04	5.16	400	480	40	60	2	2	-2.7	-0.8	1.2	300	6.0
	В	5.0	5.2	1										
	С	4.8	5.4	1										
5V6	А	5.54	5.66	80	400	15	40	1	2	-2.0	1.2	2.5	300	6.0
	В	5.49	5.71	1										
	С	5.2	6.0	1										
6V2	А	6.13	6.27	40	150	6	10	3	4	0.4	2.3	3.7	200	6.0
	В	6.08	6.32	1										
	С	5.8	6.6	1										
6V8	А	6.73	6.87	30	80	6	15	2	4	1.2	3.0	4.5	200	6.0
	В	6.66	6.94	1										
	С	6.4	7.2	1										

## Table 8.Characteristics per type; BZX84-A2V4 to BZX84-C24 $T_i = 25$ °C unless otherwise specified.

BZX84\_SER

Voltage regulator diodes

#### Table 8. Characteristics per type; BZX84-A2V4 to BZX84-C24 ... continued

 $T_j = 25$  °C unless otherwise specified.

T <sub>j</sub> = 25 ° BZX84- xxx			ng		rential	resista	ance	Reve curre I <sub>R</sub> (μ/	nt		oerature ficient nV/K)	•	Diode capacitance C <sub>d</sub> (pF) <sup>[1]</sup>	Non-repetitive peak reverse current Izsm (A)[2]         Max         4.0         3.0         3.0         2.5         2.5         2.5
		l <sub>Z</sub> = 5 I	mA	I <sub>Z</sub> = 1	mA	I <sub>Z</sub> = 5	mA			I <sub>Z</sub> = 5	mA			I <sub>ZSM</sub> (A)
		Min	Max	Тур	Max	Тур	Max	Max	V <sub>R</sub> (V)	Min	Тур	Max	Max	Max
7V5	А	7.42	7.58	30	80	6	15	1	5	2.5	4.0	5.3	150	4.0
	В	7.35	7.65											
	С	7.0	7.9											
8V2	А	8.11	8.29	40	80	6	15	0.7	5	3.2	4.6	6.2	150	4.0
	В	8.04	8.36											
	С	7.7	8.7											
9V1	А	9	9.2	40	100	6	15	0.5	6	3.8	5.5	7.0	150	3.0
	В	8.92	9.28											
	С	8.5	9.6											
10	А	9.9	10.1	50	150	8	20	0.2	7	4.5	6.4	8.0	90	3.0
	В	9.8	10.2											
	С	9.4	10.6											
11	А	10.8	11.11	50	150	10	20	0.1	8	5.4	7.4	9.0	85	2.5
	В	10.8	11.2											
	С	10.4	11.6											
12	А	11.88	12.12	50	50 150	10	25	0.1	8	6.0	8.4	10.0	85	2.5
	В	11.8	12.2											
	С	11.4	12.7											
13	А	12.87	13.13	50	170	10	30	0.1	8	7.0	9.4	11.0	80	2.5
	В	12.7	13.3											
	С	12.4	14.1											
15	А	14.85	15.15	50	200	10	30	0.05	10.5	9.2	11.4	13.0	75	2.0
	В	14.7	15.3											
	С	13.8	15.6											
16	А	15.84	16.16	50	200	10	40	0.05	11.2	10.4	12.4	14.0	75	1.5
	В	15.7	16.3											
	С	15.3	17.1											
18	A	17.82	18.18	50	225	10	45	0.05	12.6	12.4	14.4	16.0	70	1.5
	В	17.6	18.4											
	С	16.8	19.1											
20	А	19.8	20.2	60	225	15	55	0.05	14	14.4	16.4	18.0	60	1.5
	В	19.6	20.4											
	С	18.8	21.2											
22	А	21.78	22.22	60	250	20	55	0.05	15.4	16.4	18.4	20.0	60	1.25
	В	21.6	22.4											
	C 20.8 23.3													

BZX84\_SER

Voltage regulator diodes

#### Table 8. Characteristics per type; BZX84-A2V4 to BZX84-C24 ... continued

 $T_i = 25 \ ^{\circ}C$  unless otherwise specified.

BZX84- xxx	Sel	Working voltage V <sub>Z</sub> (V) I <sub>Z</sub> = 5 mA		Differ r <sub>dif</sub> (Ω	ential ( 2)	resista	ince	current		Temperature coefficient S <sub>Z</sub> (mV/K)			Diode capacitance C <sub>d</sub> (pF) <sup>[1]</sup>	Non-repetitive peak reverse current	
				I <sub>Z</sub> = 1 mA		I <sub>Z</sub> = 5 mA				I <sub>Z</sub> = 5 mA				I <sub>ZSM</sub> (A) <mark>[2]</mark>	
		Min	Мах	Тур	Max	Тур	Max	Мах	V <sub>R</sub> (V)	Min	Тур	Max	Max	Мах	
24	A	23.76	24.24	60	250	25	70	0.05	16.8	18.4	20.4	22.0	55	1.25	
	В	23.5	24.5												
	С	22.8	25.6												

[1]  $f = 1 \text{ MHz}; V_R = 0 \text{ V}$ 

[2]  $t_p = 100 \ \mu s$ ; square wave;  $T_j = 25 \ ^{\circ}C$  before surge

#### Table 9. Characteristics per type; BZX84-A27 to BZX84-C75

BZX84- xxx	Sel	voltage V <sub>Z</sub> (V)		Differ r <sub>dif</sub> (Ω	rential 2)	resista	ance	curre	Ι <sub>R</sub> (μΑ)		erature icient IV/K)	•	Diode capacitance C <sub>d</sub> (pF)[1]	Non-repetitive peak reverse current I <sub>ZSM</sub> (A) <sup>[2]</sup>
		l <sub>Z</sub> = 2 ı	nA	I <sub>Z</sub> = 0	.5 mA	I <sub>Z</sub> = 2 mA				I <sub>Z</sub> = 2 mA				I <sub>ZSM</sub> (A)
		Min	Max	Тур	Max	Тур	Max	Мах	V <sub>R</sub> (V)	Min	Тур	Max	Max	Max
27	А	26.73	27.27	65	300	25	80	0.05	18.9	21.4	23.4	25.3	50	1.0
	В	26.5	27.5											
	С	25.1	28.9											
30	А	29.7	30.30	70	300	30	80	0.05	21	24.4	26.6	29.4	4 50	1.0
	В	29.4	30.6											
	С	28.0	32.0											
33	А	32.67	33.33	75	325	35	80	0.05	23.1	27.4	29.7	9.7 33.4	45	0.9
	В	32.3	33.7											
	С	31.0	35.0											
36	A 35.64 36.36 80	350	35	90	0.05	25.2	30.4	33.0	37.4	45	0.8			
	В	35.3	36.7											
	С	34.0	38.0											
39	А	38.61	39.39	80	350	40	130	0.05	27.3	33.4	36.4	36.4 41.2	45	0.7
	В	38.2	39.8											
	С	37.0	41.0											
43	А	42.57	43.43	85	375	45	150	0.05	30.1	37.6	41.2	46.6	40	0.6
	В	42.1	43.9											
	С	40.0	46.0	1										
47	В	46.1	47.9	85	375	50	170	0.05	32.9	42.0	46.1	51.8	40	0.5
	С	44.0	50.0	1										
51	А	50.49	51.51	90	400	60	180	0.05	35.7	46.6	51.0	57.2	40	0.4
	В	50.0	52.0	1										
	С	48.0	54.0	1										

 $T_i = 25 \ ^{\circ}C$  unless otherwise specified.

Voltage regulator diodes

BZX84- xxx	Sel	voltage V <sub>Z</sub> (V)		Differential resistance $r_{dif}(\Omega)$			Reverse current Ι <sub>R</sub> (μΑ)		Temperature coefficient S <sub>Z</sub> (mV/K)			Diode capacitance C <sub>d</sub> (pF) <sup>[1]</sup>	Non-repetitive peak reverse current	
				I <sub>Z</sub> = 0.5 mA		I <sub>Z</sub> = 2 mA				I <sub>Z</sub> = 2 mA				I <sub>ZSM</sub> (A) <sup>[2]</sup>
		Min	Max	Тур	Max	Тур	Max	Max	V <sub>R</sub> (V)	Min	Тур	Max	Мах	Max
56	В	54.9	57.1	100	425	70	200	0.05	39.2	52.2	57.0	63.8	40	0.3
	С	52.0	60.0											
62	В	60.8	63.2	120	450	80	215	0.05	43.4	58.8	64.4	71.6	35	0.3
	С	58.0	66.0											
68	В	66.6	69.4	150	475	90	240	0.05	47.6	65.6	71.7	79.8	35	0.25
	С	64.0	72.0											
75	А	74.25	75.75	170	500	95 2	255	0.05	52.5	73.4	80.2	88.6	35	0.20
	В	73.5	76.5											
	С	70.0	79.0											

## Table 9.Characteristics per type; BZX84-A27 to BZX84-C75 ... continued $T_i = 25 \ ^{\circ}C$ unless otherwise specified.

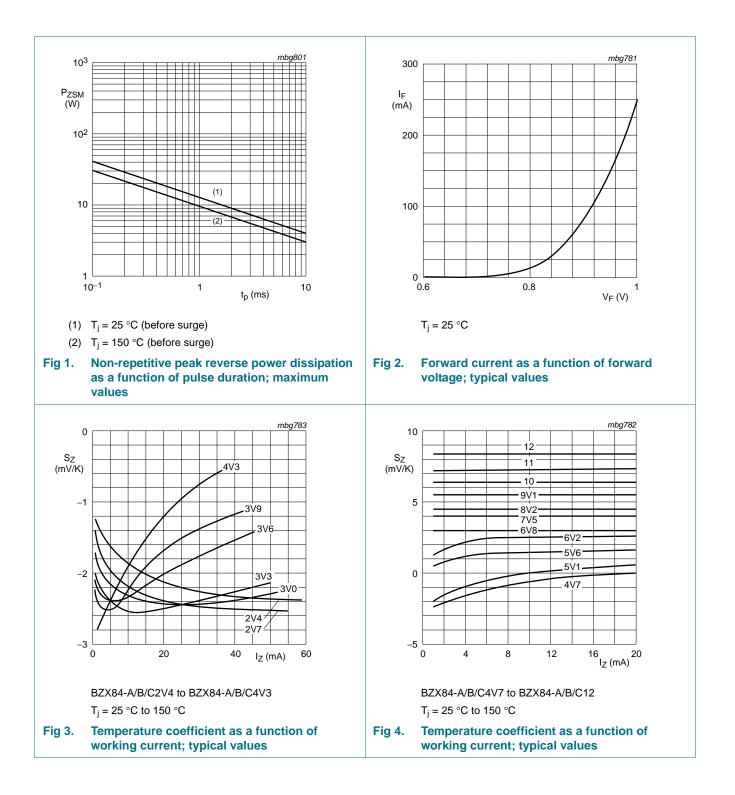
[1] f = 1 MHz; V<sub>R</sub> = 0 V

[2]  $t_p = 100 \ \mu s$ ; square wave;  $T_j = 25 \ ^\circ C$  before surge

#### Nexperia

## **BZX84 series**

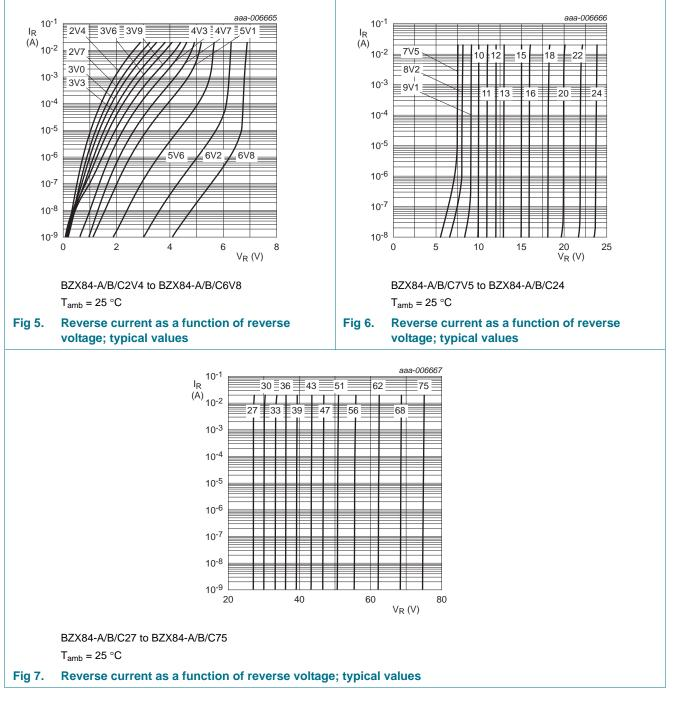
Voltage regulator diodes



#### **Nexperia**

## **BZX84** series

Voltage regulator diodes



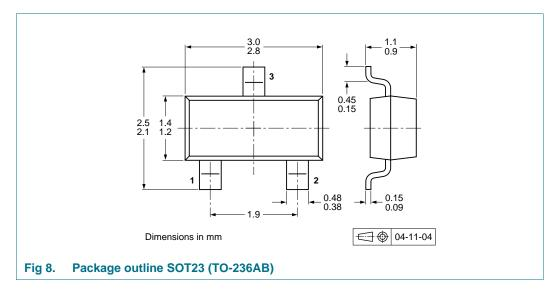
#### **Test information** 8.

#### **Quality information** 8.1

This product has been qualified in accordance with the Automotive Electronics Council (AEC) standard Q101 - Stress test qualification for discrete semiconductors, and is suitable for use in automotive applications.

BZX84 SER Product data sheet

### 9. Package outline



## **10. Packing information**

#### Table 10. Packing methods

The indicated -xxx are the last three digits of the 12NC ordering code.[1]

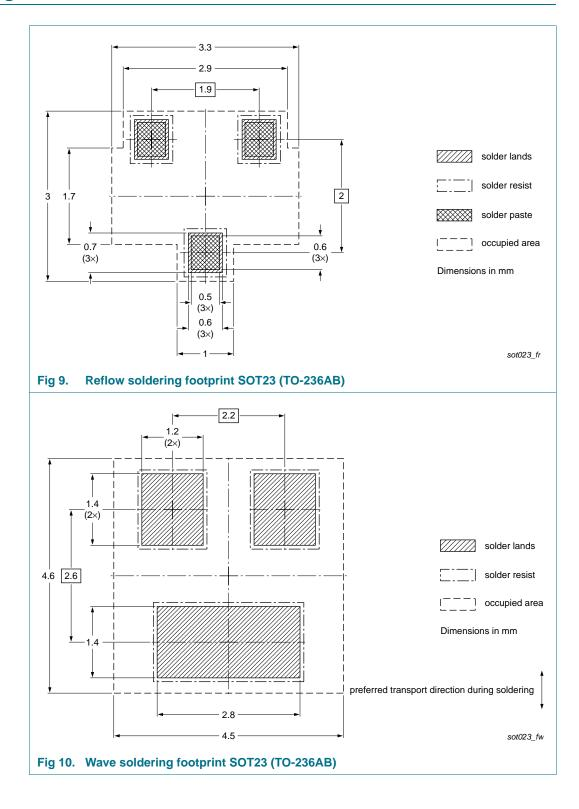
Type number	Package	Description	Packing quantity		
			3000	10000	
BZX84 series <sup>[2]</sup>	SOT23 (TO-236AB)	4 mm pitch, 8 mm tape and reel	-215	-235	

[1] For further information and the availability of packing methods, see Section 14.

[2] The series includes 37 breakdown voltages with nominal working voltages from 2.4 V to 75 V and  $\pm$ 1 %,  $\pm$ 2 % and  $\pm$ 5 % tolerances.



### **11. Soldering**



## **12. Revision history**

#### Table 11. Revision history

Document ID	Release date	Data sheet status	Change notice	Supersedes
BZX84_SER v.6	20140306	Product data sheet	-	BZX84_SER v.5
Modifications:	Descriptive title	of the document corrected		
BZX84_SER v.5	20130918	Product data sheet	-	BZX84_SER v.4
BZX84_SER v.4	20130322	Product data sheet	-	BZX84_SERIES v.3
BZX84_SERIES v.3	20030410	Product data sheet	-	BZX84 v.2
BZX84 v.2	19990518	Product specification	-	BZX84 v.1
BZX84 v.1	19960426	Product specification	-	-

### **13. Legal information**

#### 13.1 Data sheet status

Document status[1][2]	Product status <sup>[3]</sup>	Definition
Objective [short] data sheet	Development	This document contains data from the objective specification for product development.
Preliminary [short] data sheet	Qualification	This document contains data from the preliminary specification.
Product [short] data sheet	Production	This document contains the product specification.

[1] Please consult the most recently issued document before initiating or completing a design.

[2] The term 'short data sheet' is explained in section "Definitions".

[3] The product status of device(s) described in this document may have changed since this document was published and may differ in case of multiple devices. The latest product status information is available on the Internet at URL http://www.nexperia.com.

#### 13.2 Definitions

**Draft** — The document is a draft version only. The content is still under internal review and subject to formal approval, which may result in modifications or additions. Nexperia does not give any

representations or warranties as to the accuracy or completeness of information included herein and shall have no liability for the consequences of use of such information.

Short data sheet — A short data sheet is an extract from a full data sheet with the same product type number(s) and title. A short data sheet is intended for quick reference only and should not be relied upon to contain detailed and full information. For detailed and full information see the relevant full data sheet, which is available on request via the local Nexperia sales office. In case of any inconsistency or conflict with the short data sheet, the full data sheet shall prevail.

**Product specification** — The information and data provided in a Product data sheet shall define the specification of the product as agreed between Nexperia and its customer, unless Nexperia and

customer have explicitly agreed otherwise in writing. In no event however, shall an agreement be valid in which the Nexperia product is deemed to offer functions and qualities beyond those described in the Product data sheet.

#### 13.3 Disclaimers

Limited warranty and liability — Information in this document is believed to be accurate and reliable. However, Nexperia does not give any representations or warranties, expressed or implied, as to the accuracy or completeness of such information and shall have no liability for the consequences of use of such information. Nexperia takes no responsibility for the content in this document if provided by an information source outside of Nexperia.

In no event shall Nexperia be liable for any indirect, incidental, punitive, special or consequential damages (including - without limitation - lost profits, lost savings, business interruption, costs related to the removal or replacement of any products or rework charges) whether or not such damages are based on tort (including negligence), warranty, breach of contract or any other legal theory.

Notwithstanding any damages that customer might incur for any reason whatsoever, Nexperia's aggregate and cumulative liability towards customer for the products described herein shall be limited in accordance with the *Terms and conditions of commercial sale* of Nexperia.

**Right to make changes** — Nexperia reserves the right to make changes to information published in this document, including without limitation specifications and product descriptions, at any time and without notice. This document supersedes and replaces all information supplied prior to the publication hereof.

### Suitability for use in automotive applications — This Nexperia product has been qualified for use in automotive

applications. Unless otherwise agreed in writing, the product is not designed, authorized or warranted to be suitable for use in life support, life-critical or safety-critical systems or equipment, nor in applications where failure or malfunction of a Nexperia product can reasonably be expected to result in personal injury, death or severe property or environmental damage. Nexperia and its suppliers accept no liability for inclusion and/or use of Nexperia products in such equipment or applications and therefore such inclusion and/or use is at the customer's own risk.

**Applications** — Applications that are described herein for any of these products are for illustrative purposes only. Nexperia makes no representation or warranty that such applications will be suitable for the specified use without further testing or modification.

Customers are responsible for the design and operation of their applications and products using Nexperia products, and Nexperia accepts no liability for any assistance with applications or customer product design. It is customer's sole responsibility to determine whether the Nexperia product is suitable and fit for the customer's applications and products planned, as well as for the planned application and use of customer's third party customer(s). Customers should provide appropriate design and operating safeguards to minimize the risks associated with their applications and products.

Nexperia does not accept any liability related to any default, damage, costs or problem which is based on any weakness or default in the customer's applications or products, or the application or use by customer's third party customer(s). Customer is responsible for doing all necessary testing for the customer's applications and products using Nexperia products in order to avoid a default of the applications and the products or of the application or use by customer's third party customer(s). Nexperia does not accept any liability in this respect.

Limiting values — Stress above one or more limiting values (as defined in the Absolute Maximum Ratings System of IEC 60134) will cause permanent damage to the device. Limiting values are stress ratings only and (proper) operation of the device at these or any other conditions above those given in the Recommended operating conditions section (if present) or the Characteristics sections of this document is not warranted. Constant or repeated exposure to limiting values will permanently and irreversibly affect the quality and reliability of the device.

#### Terms and conditions of commercial sale - Nexperia

products are sold subject to the general terms and conditions of commercial sale, as published at <a href="http://www.nexperia.com/profile/terms">http://www.nexperia.com/profile/terms</a>, unless otherwise agreed in a valid written individual agreement. In case an individual agreement is concluded only the terms and conditions of the respective agreement shall apply. Nexperia hereby expressly objects to applying the customer's general terms and conditions with regard to the purchase of Nexperia products by customer.

#### Voltage regulator diodes

No offer to sell or license — Nothing in this document may be interpreted or construed as an offer to sell products that is open for acceptance or the grant, conveyance or implication of any license under any copyrights, patents or other industrial or intellectual property rights.

**Export control** — This document as well as the item(s) described herein may be subject to export control regulations. Export might require a prior authorization from competent authorities.

Quick reference data — The Quick reference data is an extract of the product data given in the Limiting values and Characteristics sections of this document, and as such is not complete, exhaustive or legally binding.

### **14. Contact information**

For more information, please visit: http://www.nexperia.com

For sales office addresses, please send an email to: salesaddresses@nexperia.com

**Translations** — A non-English (translated) version of a document is for reference only. The English version shall prevail in case of any discrepancy between the translated and English versions.

### 13.4 Trademarks

Notice: All referenced brands, product names, service names and trademarks are the property of their respective owners.

### **15. Contents**

1	Product profile	1
1.1	General description	1
1.2	Features and benefits	1
1.3	Applications	1
1.4	Quick reference data	1
2	Pinning information	2
3	Ordering information	2
4	Marking	2
5	Limiting values	4
6	Thermal characteristics	4
7	Characteristics	4
8	Test information 1	0
8.1	Quality information 1	10
9	Package outline 1	11
10	Packing information 1	11
11	Soldering 1	12
12	Revision history 1	13
13	Legal information 1	14
13.1	Data sheet status 1	14
13.2	Definitions 1	14
13.3	Disclaimers	14
13.4	Trademarks 1	15
14	Contact information 1	15
15	Contents 1	16

## **Mouser Electronics**

Authorized Distributor

Click to View Pricing, Inventory, Delivery & Lifecycle Information:

Nexperia: BZX84-B16VL